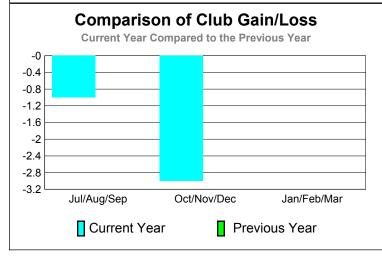
Jan/Feb/Mar Totals

## 2010-2011 GMT Reports for District (or Undistricted) District LC 4

**Location: BRAZIL** GMT CA: 3 **GMT: Mr. Edisson Karnopp** CLURS

		<u>Club</u> <b>201</b>		<u>Clubs</u> 2009-2010	
Month	New Club Goal	Actual New <u>Clubs</u>	Actual Dropped <u>Clubs</u>	Gain/ Loss of <u>Clubs</u>	Gain/ Loss of <u>Clubs</u>
Jul/Aug/Sep	0	0	-1	-1	0
Oct/Nov/Dec	0	0	-3	-3	0

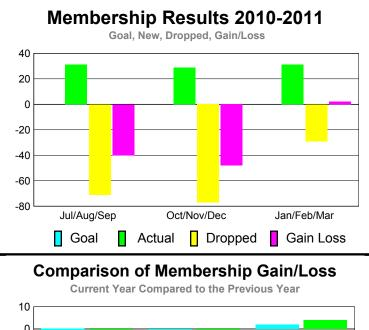
		С	lub Re Goal, Ne			-	_
-0 _							
-0.4		_			_		
-0.8		_					
-1.2					_		
-1.6						-	
-2					_		
-2.4						-	
-2.8							
-3.2	Jul//	Aug/S	Sep	Oc	t/Nov/De	ec	Jan/Feb/Mar
	Goal		Actual		Drop	ped	Gain Loss

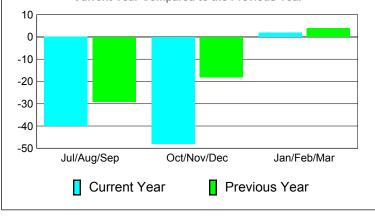


## YTD Status Quo Clubs 2010-2011

Status Quo Clubs Compared to Status Quo Members 6 4 2 0 -2 -4 -6 Jan/Feb/Mar Jul/Aug/Sep Oct/Nov/Dec Status Quo Clubs Total Status Quo Members

<u> </u>								
	<u>N</u>	<u> Aember</u>	<u>Membership</u>					
		201	2009-2010					
	Net	Actual	Actual	Gain/	Gain/			
Month	Memb <u>Goal</u>	New <u>Memb</u>	Dropped Memb	Loss of Memb	Loss of <u>Memb</u>			
Jul/Aug/Sep	0	31	-71	-40	-29			
Oct/Nov/Dec	0	29	-77	-48	-18			
Jan/Feb/Mar	0	31	-29	2	4			
Totals	0	91	-177	-86	-43			





## Gender Comparison 2010-2011

